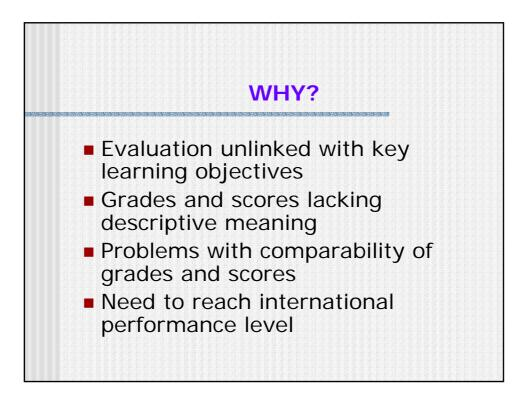


IMPLEMENTATION PROCESS 1997-2002

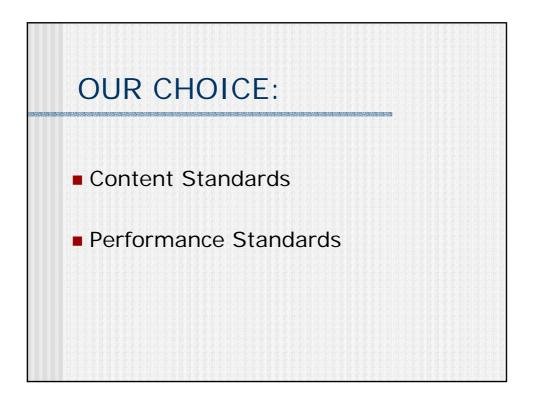
- The programs for improvement of the 90s (P900, Mece-Primary, Mece Secondary), as preparation for the curriculum reform.
- Gradualism of the implementation : two grades by year
- □ The decision on high specification of the programs of study
- The last reform of this type: substituted by curriculum development
- □ Thus: the frameworks approved in 1996 –primary- and 1998 secondary-, have already experienced adjustments; in the case of language and maths in the firts four years, a major change

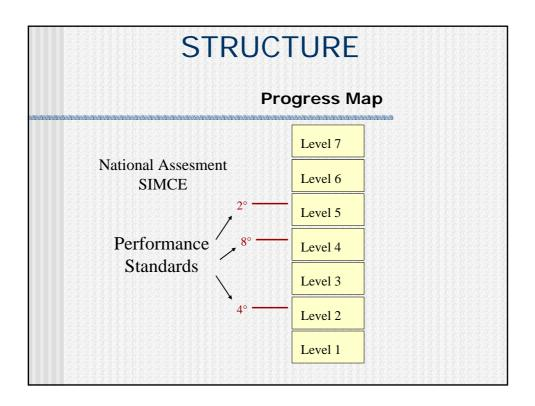
declared curriculum coverage						
	% of teachers who declare total or 75 coverage of the new official program					
Subjects	studies					
Maths						
1° Medio 1999	61.9%					
1° Medio 2000	68.5%					
2° Medio 2000	75.3%					
2° Medio 2001	81.2%					
3° Medio 2001	79.0%					
3° Medio 2002	80.2%					

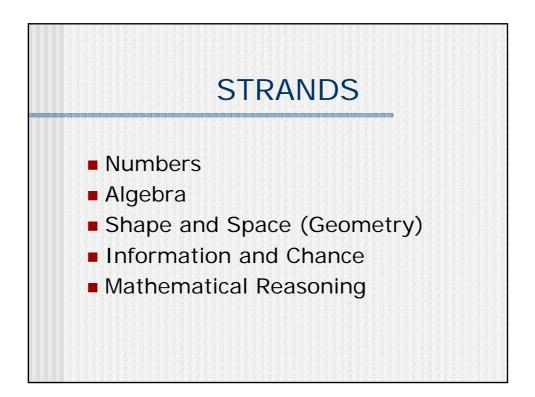




TIMSS				
Mathematics				
Nation	Average			
Singapore	604			
Korea, Republic of	587			
Chinese Taipei	585			
Hong Kong SAR	582			
Japan	579			
Belgium-Flemish	558			
Netherlands	540			
Slovak Republic	534			
Hungary	532			
Canada	531			
Slovenia	530			
Russian Federation	526			
Australia	525			
Finland	520			







1276	2004	2005	2006	2007	2008
•	Elaboration Maps Progress (5 Strands) • Con Supe Educ • Pro Maps • Per e Sta		• National Test (4 grade)	National Test (4 and 8 grades)	National Test (4 and 10 grades)
		Consejo Superior de Educación	Public Standars		
		Progress Maps			
		• Performanc e Standard (4 grade)			
		Experimental National Test about Standars (4 grade)			